



## 10<sup>th</sup> Congress Edition OCTOBER 17–18 NICE

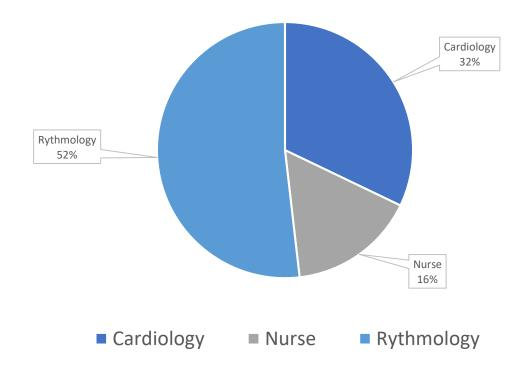


### **GENERAL INFORMATION**

- 181 Registrants
- 60 Faculty members
- 3 Paramedical Faculties
- 91 interventions
- I7 countries represented at the congress

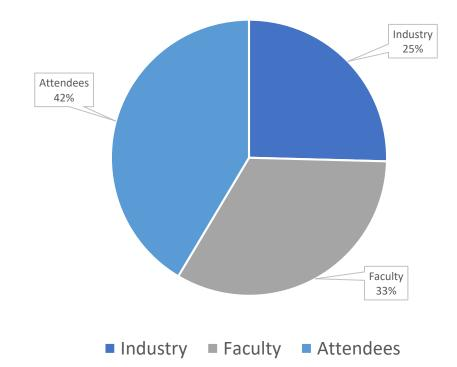


### BREAKDOWN BY SPECIALITY (EXCLUDING INDUSTRY)



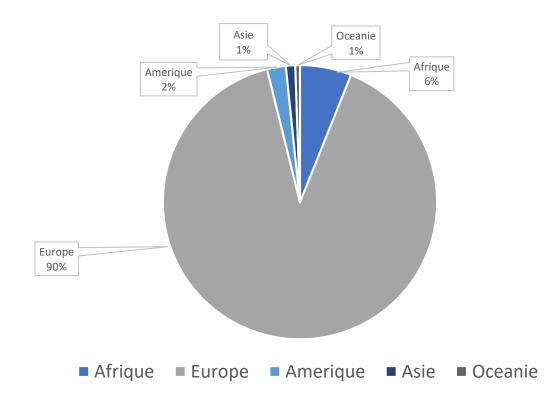


#### **BREAKDOWN BY CATEGORY**



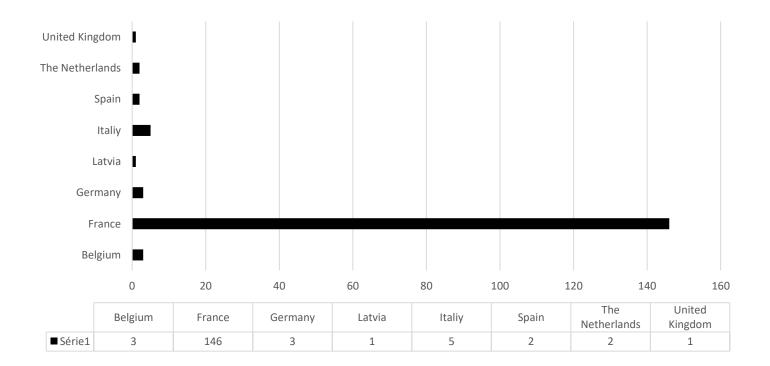


#### **GEOGRAPHIC BREAKDOWN**





### **GEOGRAPHIC BREAKDOWN WITHIN EUROPE**





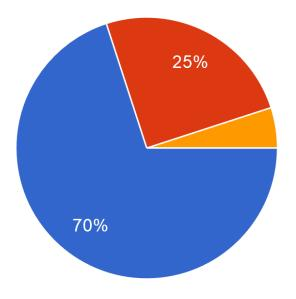
## PARTICIPANT'S EVALUATION

At the end of Rhythm Congress, 20 physicians filled out the evaluation form.

The Survey hereafter is based on their answers.



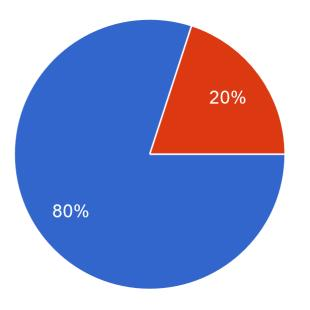
# 95% of the attendees found very useful courses in practice improvement







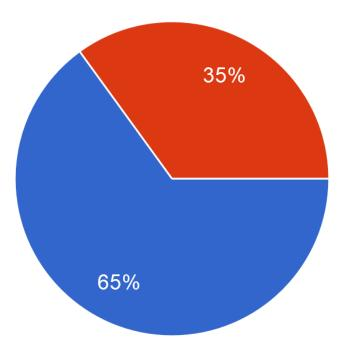
#### 100% of attendees were satisfied by the scientific content







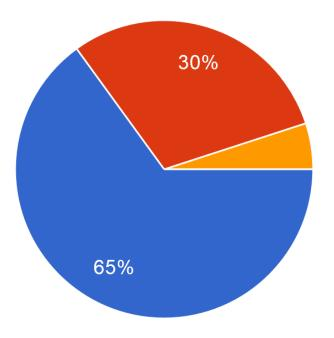
### 100% of the attendees were satisfied by the quality of the presentations







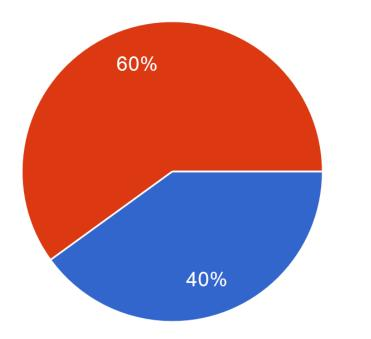
### 100% of the attendees were satisfied by the quality of the organization







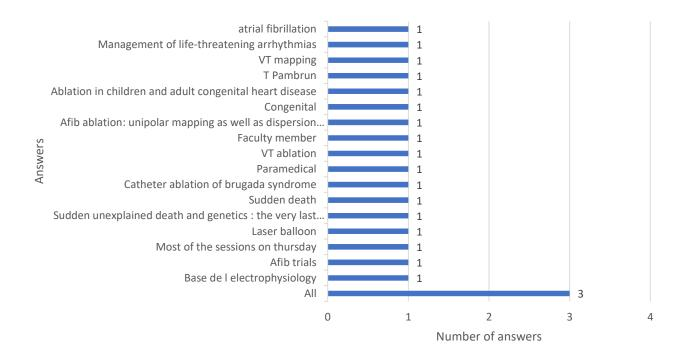
## FOR 60% OF PARTICIPANTS, EBAC ACCREDITATION HAD NO INFLUENCE ON THEIR CHOICES IN THE CME COURSE





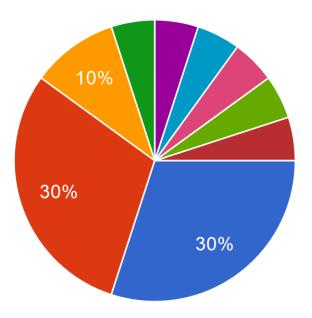


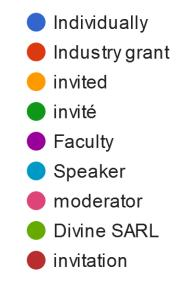
#### **SESSIONS THE MOST APPRECIATED**





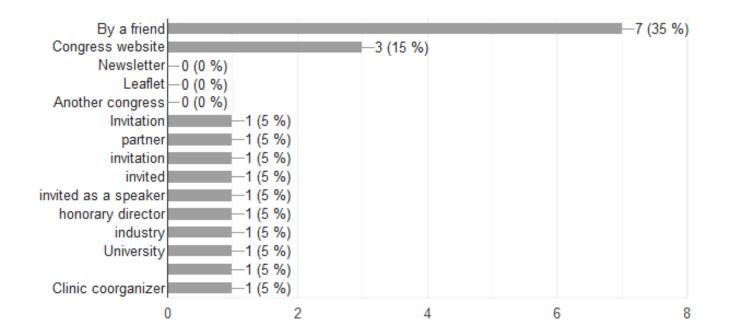
#### HOW DID YOU REGISTER TO THE CONGRESS ?





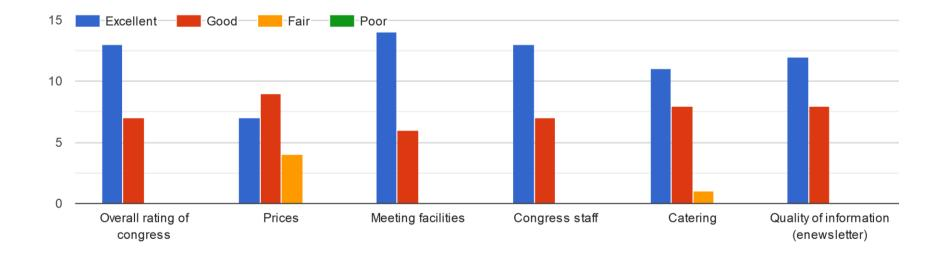


#### HOW DID YOU LEARN ABOUT THE CONGRESS ?



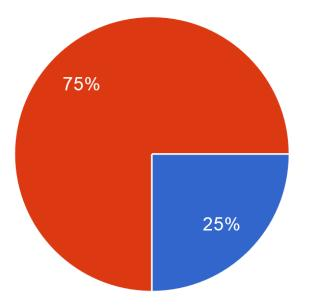


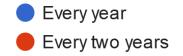
- 100% of the attendees were overall satisfied by the congress
- 80% of the attendees were satisfied by the price
- 100% of the attendees were satisfied by the meeting facilities
- 100% of the attendees were satisfied by the congress staff
- 95% of the attendees were satisfied by the catering
- 100% were satisfied by the quality of information before the congress





#### 75% OF THE ATTENDEES WOULD PREFER THE CONGRESS TO BE HOLD EVERY TWO YEAR







## **ADDITIONAL COMMENTS :**

- Thank you very much
- Very well organized conference